

19.03 M / 62'43"



Main Characteristics

Builder	Itama Yacht
Built Year	2011
Length	19.03 M / 62'43"
Beam	7.75 M / 25'42"
Lying	Saint Tropez, France
Tax Status	Excl

21,000 EUR 24,160 USD* per week

* Approximate price conversion

Address:3 Rue de la Loge L-1945 Luxembourg

Contact
Thomas Peltier • P: +352.27.40.99.90 • M: +352.621.326.323





Description

This luxury Itama's style remains unique and inimitable: this exquisite yacht is "designed by the sea". Recognizable by her Italian design and incomparable Mediterranean spirit, she has an elegant and a sporty line. Itama 62 is powered by twin 1360 hp MAN V10 engines, capable of achieving a top speed of 40 knots. Contemporary design, bright interiors and optimal use of space are the innovative features of this new addition to the Itama fleet. There is a practical external free-standing shower, which is removable and provides maximum comfort even in open air. The immediate sensation on going below decks is of great liveability, with a spacious dinette with C-shaped sofa. The airy, nautical-style interiors reflect the classic Mediterranean traditions of the brand's heritage. The dinette table can be lowered to create a fifth bed, so you can always be ready for an extra guest. The master cabin is placed traditionally at the bow while the guest cabins are in the full-beam aft area. They all roomy and spacious, with large wardrobes, soft carpeting and elegant leather upholstery on the bulkheads and headboard. All the guest cabins have en-suite bathrooms with separate shower compartments, and elegant teak flooring which sets off the light-coloured interiors.





19.03 M / 62'43"

		Specifications			
Boat details					
Built Year	2011	Lying	Saint Tropez, France		
Tax Status	Excl				
		Builder / Designer			
Builder	Itama Yacht				
Dimensions					
Length	19.03 M / 62'43"	Beam	7.75 M / 25'42"		
Machinery					
Engine Maker	MAN	Drive	Shaft		
Number of Engines	2	Propulsion Mode	Diesel		
Engine(s) type	Inboard	Engine(s) power	2,720.00 hp		
Engine(s) model	MAN V12 HP MAN 1360				





19.03 M / 62'43"

		Performances	
Cruising Speed	30.00 knots	Max Speed	50.00 knots
		Accomodations	
Sleeps	бguests	Berths	3 double
Bathroom	3	Crew	2
	(Cruising Area Summer	

Mediterranean Sea

LAYOUT / INTERIOR

• 3 cabins

• 3 bathrooms





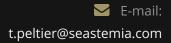
19.03 M / 62'43"

FOR RENT



Address:3 Rue de la Loge L-1945 Luxembourg

Contact
Thomas Peltier • P: +352.27.40.99.90 • M: +352.621.326.323

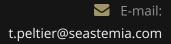




19.03 M / 62'43"

FOR RENT







ITAMA 62 - 2011

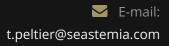
19.03 M / 62'43"







Address:3 Rue de la Loge L-1945 Luxembourg





ITAMA 62 - 2011 19.03 m / 62'43"

FOR RENT







Address:3 Rue de la Loge L-1945 Luxembourg

